




The bank for a changing world



SUMMARY

01

Macro, markets views Currencies

02 05

Bonds Commodities

 $\begin{array}{c} \underline{03} \\ \underline{\text{Equities}} \end{array}$ Alternative investments



Macro, market views





Macro, Market Views - Monthly inflation prints have declined sharply over the last 6 months. - US, EU central banks should cut interest rates starting in June. US Fed Funds rate to end 2024 at 4.5%, ECB deposit rate at 3.25%. Macro Further benchmark interest rate cuts expected in 2025. - GDP growth is running at an annualised 2.9% in the US for Q1 2024 and is slowly improving from zero in the eurozone. - After a sharp fall in 10Y bond yields, there is little further price upside to our 12-month yield targets. - Prefer short duration (2-3 year) government bonds for higher yields in the US. Extend duration in the eurozone. Rates - EM sovereign bonds (local currency and USD) still offer attractive 6%+ yields. - EUR spreads offer more potential to tighten more than US spreads in our view. - Shorter maturities preferred in the US (<5 years). Extend maturities in the eurozone up to 7 years. Credit - For higher yield (at higher risk), consider the US fallen angels strategy and Euro subordinated financial bonds. - Key drivers include falling inflation, lower long-term interest rates, improving macro liquidity, and easing energy prices. Favour eurozone, UK, Japan, Latin American markets post multi-year highs. **Equities** - European financials set to break out to new multi-year highs. Real Estate - Lagged impact from higher interest rates to fade, which should allow real estate prices to slowly stabilise. Oil (+) Brent should remain in the USD 85-95 range due to gas/oil substitution & the progressive ban on Russian oil. Geopolitical risk premium in oil remains low. Commodities - Gold (+) is our preferred safe haven, weaker USD & stable long-term rates should help, 12-month expected range = USD 1950-2150. 6 FX - Our EUR/USD target is USD 1.15 (value of 1 euro) in 12 months, on narrowing US v EU interest rate gap by year-end.



Key macro & markets forecasts

	GDP Growth %		Inflation %		Central Bank Rates %				Key market forecasts		
	2024e	2025e	2024e	2025e		Now	3M	12M		Now	12M
US	2.0	1.4	2.7	2.4	US Fed Funds Rate	5.5	5.25	3.75	US 10Y yield %	4.26	4.0
Eurozone	0.7	1.6	2.0	2	ECB Deposit Rate	4.0	4.0	3.25	Euro 10Y yield %	2.44	2.25
Japan	0.4	0.9	2.1	1.9	Bank of Japan Policy Rate	-0.1	0.1	0.25	UK 10Y Yield %	4.15	3.65
UK	-0.1	1.1	2	2.4	Bank of England Base Rate	5.25	5.25	4.25	S&P 500	5096	n/a
China	4.5	4.3	1.5	1.7	China MLF 1Y Interest Rate	2.5	2.35	2.25	Euro STOXX 50	4884	n/a
									Oil Brent USD/bbl	83.19	85-95
									Gold USD/oz	2056	2000-2020

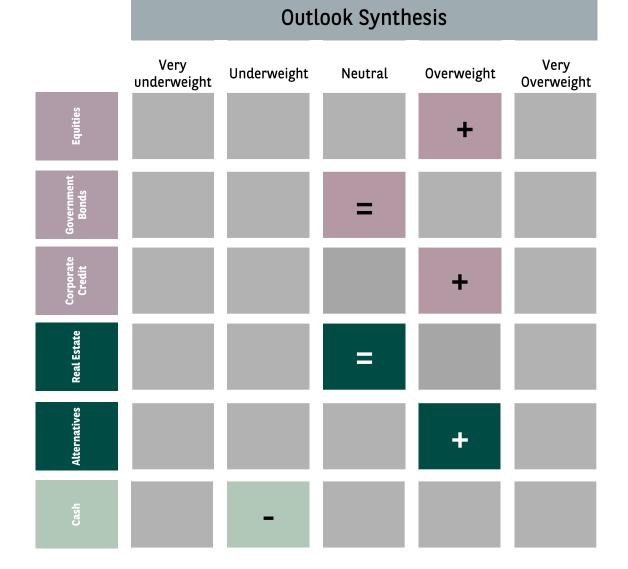
Source: BNP Paribas WM. As of March 1st, 2024



Asset Allocation

Allocation changes this month:

- ☐ Equity sectors: No change.
- ☐ Bonds: No change.
- ☐ Commodities: No change.





Bonds





Fixed income at a glance

Central bankers have pushed back again against early rate cuts. Traders have dialed back their expectations. Some are even hedging against a potential rate hike as US January inflation data were higher-than-expected. Bond yields have risen further. Bond supply have been very high but met with even higher demand as investors wants to lock in high yields, regardless the spread.

We favour US Treasuries, UK Gilts, US TIPS, EM bonds, and IG corporate bonds in the US and eurozone.

Central Banks

Central bankers are not in a rush to cut rates given the resilience of the economy. We expect 100bps of rate cuts in the US and 75bps in the eurozone. We forecast both central banks to do the first rate cut in June.

Corporate Investment Grade (IG) Bonds

BNP PARIBAS



Demand for corporate bonds has been huge and spreads have tightened further. We now prefer longer maturities in the eurozone (up to 7 years, versus less than 5 years before). In the US, we prefer short maturities (<5 years).

10-year yields	28/02/2024	12-month targets		
US	4.27	4.00		
Germany	2.46	2.25		
UK	4.19	3.65		

Government Bonds



We stay Positive on US government bonds (prefer 2-3 years maturity) and US TIPS with maturities up to 10 years. Neutral on German government bonds with a preference for intermediate maturities (up to 10 years).

Corporate High Yield (HY) Bonds

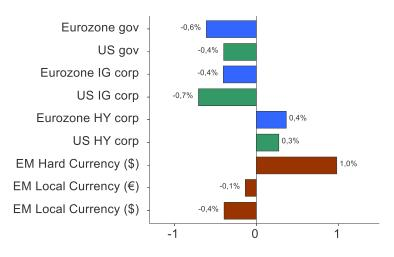


Corporate fundamentals have been more resilient than expected despite higher refinancing costs. Spreads have tightened to unattractive levels with further very limited compression upside. Carry is high but spreads could widen moderately.

Our position for this month

Evolution of our position from last month

Returns over one month



Source: LSEG Datastream, Bloomberg and JPM indices, 28/02/2024

Peripheral bonds



Credit metrics and the perception of idiosyncratic risk have improved in some peripheral countries. Spreads have tightened further and are unlikely to compress more in our view.

Emerging Market (EM) Bonds



EM should benefit from the current environment of decent growth, central banks cutting rates and dollar weakening.

Equities





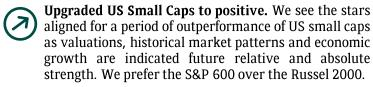
Are European Earnings finally turning the corner?

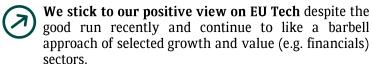
Key Points

- Earnings Season Update: Over 80% of S&P500 companies and 55% of Stoxx600 companies have now reported Q4 results. EPS growth for the quarter is tracking at +7% y/y in the US, and -11% y/y in Europe. On aggregate, US companies strongly beat expectations with EPS surprises being 8%,. European companies have disappointed vs consensus expectations by 2%. More importantly though, while still in negative territory, the levels of NTM Sales and Earnings revisions breadth continue to improved. This increases our confidence that European earnings revisions are likely to trough near-term (if not forming a trough already) which supports our positive stance on the region.
- Markets start to look at the 2024 US Presidential Election. 2024 is fairly a super election year. Roughly 50% of the global population will head to the polls with the US presidential election being the *primus inter pares*. Despite the election will only take place in early November and the candidates not haven been chosen, markets start to look for the potential impact on companies. With betting odds of Mr. Trump winning rising, (recall, there are still legal cases pending which could prevent him to run at all) so are stocks which are expected to benefit from this victory while potential losers start to fall behind. We will provide more detailed information of which sectors may benefit / suffer from a given outcome in the month ahead.

BNP PARIBAS WEALTH MANAGEMENT

Main recommendations







Be cautious/selective with expensive market segments, such as some large-cap US tech stocks and some Consumer Staples.

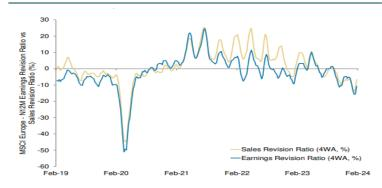
We downgrade Chemicals to negative due to ongoing earnings risk and too high valuations

We see increasing risks for battery metals, especially lithium, as the market is likely to stay in surplus due to weaker demand



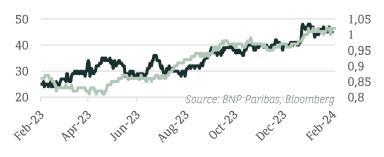
The key risks are that the US Federal Reserve or the ECB could be forced to further push out rate cuts or even shift back to a hawkish rhetoric should inflation surprisingly pick up again

SALES AND EARNINGS REVISION BREADTH CONTINUE TO IMPROVE IN EUROPE



Source: MSCI, IBES, Morgan Stanley Research

STOCKS EXPECTED TO BENEFIT FROM A GIVEN ELECTION OUTCOME START TO OUTPERFORM



Odds of D. Trump winning the 2024 Pres. Election (PredictIT) - lhs

Rep Policy potential winners vs looser (R1)

The bank for a changing world

Currencies





Currencies

- 1. The US dollar index (DXY) increased 1% and the Euro index (EXY) remained flat in February.
- 2. FX volatility is weakening, especially in EM currencies. The market is positioning for wider swings as elections in the US approach (November 2024).
- Bank of Japan (BoJ) board member Hajime Takata said the central bank's price target is finally coming into sight. On top of that the slightly higher than expected core CPI print at 2% y/y supports the case for the BoJ to end its negative interest rate policy. We will closely monitor the the spring wage negotiation Rengo's preliminary outcome will be out on March 15.



>> TARGET 12M EURUSD: 1.15

We expect the Fed and the ECB to initiate rate cuts in June 2024. By the end of the year, we expect the Fed to cut 100bps and the ECB to cut 75bps.

This forecast suggests a narrowing interest rate differential between the USD and Euro, potentially exerting downward pressure on the USD.



>> TARGET 12M EURGBP: 0.86

The potential for rate cuts is very similar to the ECB. This, and the overall economic indicators do not suggest a significant shift in the short-term outlook for the EUR/GBP exchange rate.



Source: LSEG Datastream, 29/02/2024

Spot Target 3 Country 29/02/2024 months United States EUR / USD 1,08 1,06 United Kingdom EUR / GBP 0,86 0,86 Switzerland EUR / CHF 0,95 0,95 EUR / JPY 161,97 154 Japan EUR / SEK 11,20 11,00 Sweden EUR / NOK 11,47 11,30 Norway Japan USD / JPY 149,67 145 USD / CAD Canada 1,36 1,32 Australia AUD / USD 0.65 0,68 New Zealand NZD / USD 0,61 0,60 USD / BRL 4,97 5,00 Brazil USD / INR 82.92 82.0 India USD / CNY China 7,19 7,20 Source: BNP WM - LSEG Datastream



>> TARGET 12M USDJPY: 134

The outlook for a gradual normalisation of monetary policy normalization by the Bank of Japan (i.e. end of negative interest rate policy) should be supportive for the currency. This should be especially the case for the value of Yen against the USD as the Fed has biggest potential for rate cuts.



>> TARGET 12M EURCHF: 0.98

The Swiss National Bank (SNB) held its ground on monetary policy, maintaining rates at 1.75% as of December 14th. The potential for rate cuts is however more moderate compared to the ECB. The Swiss Franc should remain below parity.



>> TARGET 12M AUDUSD: 0.70

In February, the Reserve Bank of Australia (RBA) opted to maintain its policy rate at 4.35%, in line with expectations. Governor Michele Bullock, who's stuck with a hawkish tone, isn't expected to readily pivot to policy easing. That should support the AUD.



>> TARGET 12M USD: 7.2

The PBoC cut banks' reserve requirement ratio by 50bp (vs 25bp expected) to 10% and lowered the 5-year LPR by 25 bps from 4.2% to 3.95. These policy shifts offers less support for the CNY especially given the expected major rate cuts by the Fed. We see no reason to expect an appreciation of the CNY.



Target 12

months

1,15

0,86

0,98

154

11,00

10,80

134

1,30

0.70

0,63

5,00

82.0

7,20

Forex at a glance

FX FORECASTS EUR

	Country		Spot 29/02/2024	Trend	Target 3 months (vs. EUR)	Trend	Target 12 months (vs. EUR)
	United States	EUR / USD	1,08	Positive	1,06	Negative	1,15
	United Kingdom	EUR / GBP	0,86	Neutral	0,86	Neutral	0,86
	Japan	EUR / JPY	161,97	Positive	154	Positive	154
	Switzerland	EUR / CHF	0,95	Neutral	0,95	Negative	0,98
	Australia	EUR / AUD	1,66	Positive	1,56	Neutral	1,64
	New-Zealand	EUR / NZD	1,78	Neutral	1,77	Negative	1,83
	Canada	EUR / CAD	1,47	Positive	1,40	Neutral	1,50
	Sweden	EUR / SEK	11,20	Neutral	11,00	Neutral	11,00
	Norway	EUR / NOK	11,47	Neutral	11,30	Positive	10,80
Asia	China	EUR / CNY	7,78	Neutral	7,63	Negative	8,28
	India	EUR / INR	89,73	Positive	86,92	Negative	94,30
Latam	Brazil	EUR / BRL	5,38	Neutral	5,30	Negative	5,75
	Mexico	EUR / MXN	18,47	Negative	19,08	Negative	21,28

Sources: BNP Paribas, Eikon/Datastream

FX FORECASTS USD

	Country		Spot 29/02/2024	Trend	Target 3 months (vs. USD)	Trend	Target 12 months (vs. USD)
	Eurozone	EUR / USD	1,08	Negative	1,06	Positive	1,15
	United Kingdom	GBP / USD	1,26	Negative	1,23	Positive	1,34
	Japan	USD / JPY	149,67	Positive	145,00	Positive	134,00
	Switzerland	USD / CHF	0,88	Neutral	0,90	Positive	0,85
	Australia	AUD / USD	0,65	Positive	0,68	Positive	0,70
	New-Zealand	NZD / USD	0,61	Neutral	0,60	Positive	0,63
	Canada	USD / CAD	1,36	Positive	1,32	Positive	1,30
Asia	China	USD / CNY	7,19	Neutral	7,20	Neutral	7,20
	India	USD / INR	82,92	Neutral	82,00	Neutral	82,00
Latam	Brazil	USD / BRL	4,97	Neutral	5,00	Neutral	5,00
	Mexico	USD / MXN	17,07	Negative	18,00	Negative	18,50
EMEA	South Africa	USD / ZAR	19,18	Positive	18,00	Positive	17,50
	USD Index	DXY	104,16	Neutral	104,88	Negative	97,40

Sources: BNP Paribas, Eikon/Datastream



Commodities





ASSET STRATEGY IN BRIEF - MARCH 2024 - 15

Commodities at a glance

Oil prices remained in a tight range in February caught between geopolitical risks in the Middle East and a reasonably well supplied market. The Brent ended the month at 83,68\$/barrel.

Base Metals moved sideway in February. Since the start of 2024, nickel rose 8% and tin4%, lead lost -0,5%,

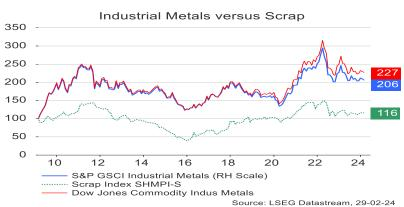
copper -1%, aluminum -7% and zinc -9% (as of 29/02)

Gold ended February roughly unchanged at \$2044 after recovering some weakness during the Chinese lunar new year holidays.

BASE METALS



The latest disappointing manufacturing PMI should keep base metals in their present trading range, but we do expect a better momentum in H2 2024 as cyclical demand meets structural (energy transition & defense). Copper is our preferred base metal.



BNP PARIBAS WEALTH MANAGEMENT

OIL

As the OPEC+ supply management policy should be prolonged, and as market gauges continues to show signs of strength, we expect Brent price to trade back in the \$85-95 range. MT outlook remains bullish as needs seem underestimated RRENT



Our position for this month

Evolution of our position from last month

GOLD



We expect gold to trade in the \$1950-2150 as lower real bond yields, a weakening USD, continuing EM central banks purchases, geopolitical and stagflation risks hedging underpin the market.



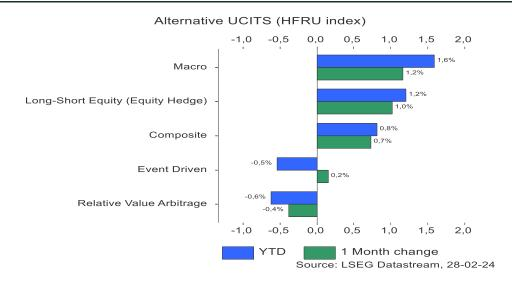
Alternative investments





Alternative Investments at a glance

Performance in macro and longshort strategies were strong. Event Driven was broadly flat and Relative Value was down marginally. Positive opinion on Macro, Long-Short equities and Relative Value. Neutral on Event Driven.



Global Macro



Positive: Markets are now contending with the protracted effect of higher rates and inflation on the economies, between hard, soft or no landing, with materially different outcomes for all asset classes. Macro managers are best positioned to play those, long or short.

Event Driven



Neutral: Following a series of unsuccessful antitrust enforcement actions, it appears that regulatory risk has become more predictable. Valuations have adjusted in the new rate environment, compensating for increased financing costs.

Long / Short Equity



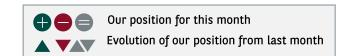
Positive: After a quite defensive positioning in 2023, managers have reduced some painful shorts which were bearish bets on an upcoming recession. Intra market equity dispersion has increased of late among equities, paving the way for better long and short stock picking opportunities.

Relative Value



Positive: The higher rate environment provides significant carry, but not so much larger spreads on corporate bonds. A recession or rising defaults would thus quickly hurt benchmarked long only strategies. A long/short strategy can earn consistently strong returns by identifying both winners and losers, while also hedging against macroeconomic shocks.







BNP PARIBAS WEALTH MANAGEMENT CHIEF INVESTMENT ADVISOR (CIA) NETWORK



Edmund SHING

Global Chief Investment Officer

ASIA

Prashant BHAYANI

Chief Investment Officer

Grace TAM Chief Investment Advisor

BELGIUM

Philippe GIJSELS Chief Investment Advisor

Alain GERARD

Senior Investment Advisor, Equities

Xavier TIMMERMANS

Strategist Senior Investment, PRB

GUY ERTZ Chief Investment Advisor

Chief Investment Advisor

LUXEMBOURG

Edouard DESBONNETS

Investment Advisor, Fixed Income

GERMANY **ITALY**

Luca IANDIMARINO Stephan KEMPER

Chief Investment Strategist

FRANCE

Jean-Roland DESSARD

Chief Investment Advisor

Isabelle ENOS

Senior Investment Advisor

DISCLAIMER

This marketing document is provided by the Wealth Management business of BNP Paribas, a French public limited company with a capital of € 2,499,597,122, registered office 16 bd des Italiens 75009 Paris - France, registered at RCS Paris under number 662,042,449, authorised in France, under the number 662,042,449, approved in France by the Autorité des Marchés Financiers (AMF). As a marketing document, it has not been produced in accordance with regulatory constraints to ensure the independence of investment research and is not subject to the prior transaction ban. It hs not been submitted to the AMF or other market authority. This document is confidential and intended solely for use by BNP Paribas SA, BNP Paribas Wealth Management SA and companies of their Group ('BNP Paribas') and the persons to whom this document is issued. It may not be distributed, published, reproduced or revealed by recipients to other persons or reference to another document without the prior consent of BNP Paribas.

This document is for informational purposes only and does not constitute an offer or solicitation in any State or jurisdiction in which such offer or solicitation is not authorised, or with persons in respect of whom such offer, solicitation or sale is unlawful. It is not, and should under no circumstances be considered as a prospectus. The information provided has been obtained from public or non-public sources that can be considered to be reliable, and although all reasonable precautions have been taken to prepare this document, and, in the event of any reasonable precautions, the accuracy or omission of the document shall not be recognised. BNP Paribas does not certify and guarantees any planned or expected success, profit, return, performance, effect, effect or profit (whether from a legal, regulatory, tax, financial, accounting or other point of view) or the product or investment. Investors should not give excessive confidence in theoretical historical information relating to theoretical historical performance. This document may refer to historical performance; Past performance is not a guide to future performance.



The information contained in this document has been drafted without taking into account your personal situation, including your financial situation, risk profile and investment objectives. Before investing in a product, the investor must fully understand the risks, including any market risk associated with the issuer, the financial merits and the suitability of such products and consult its own legal, tax, financial and accounting advisers before making an investment decision. Any investor must fully understand the characteristics of the transaction and, if not otherwise provided, be financially able to bear the loss of his investment and want to accept such risk. The investor should remember that the value of an investment as well as the income from them may fall as well as rise and that past performance is not a guide to future performance. Any investment in a product described is subject to prior reading and to an understanding of the product documentation, in particular that which describes in detail the rights and duties of the investors and the risks inherent in an investment in that product. In the absence of any written provision, BNP Paribas does not act as an investor's financial adviser for its transactions.

The information, opinions or estimates contained in this document reflect the author's judgement on the day of his drafting; they must not be considered as authority or be substituted by anyone in the exercise of his or her own judgement and subject to change without notice. Neither BNP Paribas nor any BNP Paribas Group entity will be liable for any consequences that may arise from the use of the information, opinions or estimates contained in this document.

As a distributor of the products presented in this document, BNP Paribas may receive distribution fees on which you can obtain further information on specific request. BNP Paribas, its employees or Directors may hold positions in or relationship with their issuers.

By receiving this document you agree to be bound by the above limitations.

© BNP Paribas (2024). All rights reserved.

Pictures from Getty Images.

The bank for a changing